cambridge.org/hyg

Review

Cite this article: Charalampous P *et al* (2023). Burden of infectious disease studies in Europe and the United Kingdom: a review of methodological design choices. *Epidemiology and Infection* **151**, e19, 1–10. https://doi.org/10.1017/S0950268823000031

Received: 20 October 2022 Revised: 20 December 2022 Accepted: 22 December 2022

Kevwords:

Burden of disease; disability-adjusted life years; infectious diseases; methodology; systematic review

Author for correspondence:

Periklis Charalampous, E-mail: p.charalampous@erasmusmc.nl

© The Author(s), 2023. Published by Cambridge University Press. This is an Open Access article, distributed under the terms of the Creative Commons Attribution licence (http://creativecommons.org/licenses/by/4.0/), which permits unrestricted re-use, distribution and reproduction, provided the original article is properly cited.



Burden of infectious disease studies in Europe and the United Kingdom: a review of methodological design choices

Periklis Charalampous¹, Juanita A. Haagsma¹, Lea S. Jakobsen², Vanessa Gorasso^{3,4}, Isabel Noguer⁵, Alicia Padron-Monedero⁵, Rodrigo Sarmiento^{5,6}, João Vasco Santos^{7,8,9}, Scott A. McDonald¹⁰, Dietrich Plass¹¹, Grant M. A. Wyper¹², Ricardo Assunção¹³, Elena von der Lippe¹⁴, Balázs Ádám¹⁵, Ala'a AlKerwi¹⁶, Jalal Arabloo¹⁷, Ana Lúcia Baltazar¹⁸, Boris Bikbov¹⁹, Maria Borrell-Pages²⁰, Iris Brus¹, Genc Burazeri²¹, Serafeim C. Chaintoutis²², José Chen-Xu^{23,24}, Nino Chkhaberidze²⁵, Seila Cilovic-Lagarija²⁶, Barbara Corso²⁷, Sarah Cuschieri²⁸, Carlotta Di Bari⁴, Keren Dopelt^{29,30}, Mary Economou³¹, Theophilus I. Emeto^{32,33,34}, Peter Fantke³⁵, Florian Fischer³⁶, Alberto Freitas^{7,8}, Juan Manuel García-González³⁷, Federica Gazzelloni³⁸, Mika Gissler^{39,40,41,42}, Artemis Gkitakou⁴³, Hakan Gulmez⁴⁴, Sezgin Gunes^{45,46}, Sebastian Haller⁴⁷, Romana Haneef⁴⁸, Cesar A. Hincapié^{49,50,51}, Paul Hynds⁵², Jane Idavain⁵³, Milena Ilic⁵⁴, Irena Ilic⁵⁵, Gaetano Isola⁵⁶, Zubair Kabir⁵⁷, Maria Kamusheva⁵⁸, Pavel Kolkhir^{59,60}, Naime Meriç Konar⁶¹, Polychronis Kostoulas⁶², Mukhtar Kulimbet^{63,64}, Carlo La Vecchia⁶⁵, Paolo Lauriola⁶⁶, Miriam Levi⁶⁷, Marjeta Majer⁶⁸, Enkeleint A. Mechili^{69,70}, Lorenzo Monasta⁷¹, Stefania Mondello⁷², Javier Muñoz Laguna^{49,50,51}, Evangelia Nena⁷³, Edmond S. W. Ng⁷⁴, Paul Nguewa⁷⁵, Vikram Niranjan⁷⁶, Iskra Alexandra Nola⁶⁸, Rónán O'Caoimh^{77,78}, Marija Obradović⁷⁹, Elena Pallari⁸⁰, Mariana Peyroteo⁸¹, Vera Pinheiro^{82,83}, Nurka Pranjic⁸⁴, Miguel Reina Ortiz⁸⁵ 📵, Silvia Riva⁸⁶, Cornelia Melinda Adi Santoso⁸⁷, Milena Santric Milicevic⁸⁸, Tugce Schmitt⁸⁹, Niko Speybroeck⁹⁰, Maximilian Sprügel⁹¹, Paschalis Steiropoulos⁹², Aleksandar Stevanovic⁸⁸ 📵, Lau Caspar Thygesen⁹³, Fimka Tozija⁹⁴, Brigid Unim⁹⁵, Hilal Bektaş Uysal⁹⁶, Orsolya Varga⁹⁷, Milena Vasic^{98,99}, Rafael José Vieira^{7,8}, Vahit Yigit¹⁰⁰, Brecht Devleesschauwer^{4,101} and Sara M. Pires²

Abstract

This systematic literature review aimed to provide an overview of the characteristics and methods used in studies applying the disability-adjusted life years (DALY) concept for infectious diseases within European Union (EU)/European Economic Area (EEA)/European Free Trade Association (EFTA) countries and the United Kingdom. Electronic databases and grey literature were searched for articles reporting the assessment of DALY and its components. We considered studies in which researchers performed DALY calculations using primary epidemiological data input sources. We screened 3053 studies of which 2948 were excluded and 105 studies met our inclusion criteria. Of these studies, 22 were multi-country and 83 were single-country studies, of which 46 were from the Netherlands. Food- and water-borne diseases were the most frequently studied infectious diseases. Between 2015 and 2022, the number of burden of infectious disease studies was 1.6 times higher compared to that published between 2000 and 2014. Almost all studies (97%) estimated DALYs based on the incidence- and pathogen-based approach and without social weighting functions; however, there was less methodological consensus with regards to the disability weights and life tables that were applied. The number of burden of infectious disease studies undertaken across Europe has increased over time. Development and use of guidelines will promote performing burden of infectious disease studies and facilitate comparability of the results.

Introduction

Despite substantial progress in the prevention and treatment of infectious diseases, it is evident that the health impact of infectious diseases is still considerable worldwide. While the population health impact of some infectious diseases has decreased, new infectious diseases have emerged, such as the coronavirus disease 2019 (COVID-19), and there has also been an upsurge in other infectious diseases, such as the enterovirus D68 infections and scarlet fever [1–4]. In Europe, several factors have contributed to the altered landscape of many (re-)emerging infectious diseases with a significant impact on populations' health, including demographic changes such as population ageing, fertility, migration, zoonotic spillover events and environmental changes including climate change [5]. The changes in the burden of infectious diseases call for population health metrics that allow for ranking and prioritisation between pathogens and guidance of surveillance systems.

Traditionally, the population health impact of infectious diseases has been quantified by the number of deaths and (lab) confirmed incident or prevalent cases attributable to a specific pathogen [6–8]. However, the heterogeneity of the clinical course and mortality rates of infectious diseases and possible long-term disabilities resulting from infections underlines the importance of considering mortality and morbidity simultaneously when assessing and comparing the impact of infectious diseases on population health. A prominent metric of population health that integrates mortality and morbidity is the disability-adjusted life year (DALY) [9]. This composite metric quantifies the health losses, by summing premature mortality, expressed in years of life lost due to premature mortality (YLL) and morbidity, expressed in years lived with disability (YLD) [10, 11].

To date, there have been three large-scale multi-country studies using the DALY metric to assess the impact of infectious diseases, namely the Burden of Communicable Diseases in Europe (BCoDE) [12], the Global Burden of Disease (GBD) study [13] and the World Health Organization (WHO) Estimates of the Global Burden of Food-borne Diseases [14]. The BCoDE study aimed to provide estimates of the current and future burden of infectious diseases in the European Union (EU) member states and European Economic Area/European Free Trade Association (EEA/EFTA) countries and the United Kingdom [12]. The GBD study includes estimations of incidence, prevalence, mortality, YLL, YLD and DALY for numerous infectious diseases and aims to provide information on the disease burden trends across 204 countries and territories, by age, sex and year for 1990-2019 [13]. Moreover, the WHO Food-borne Disease Burden Epidemiology Reference Group (WHO/FERG) studies aimed to estimate the global burden of food-borne diseases using epidemiological information gathered by over 30 hazards [14, 15].

However, the GBD, BCoDE and WHO/FERG studies have used different methodological approaches to estimate DALYs for infectious diseases. A major methodological choice relating to the YLD calculations of infectious disease is whether to use a prevalence- or incidence-based approach [16, 17]. The GBD study employs a prevalence-based approach which captures the current state of population health, by taking the prevalent cases at a specific point of time [13]. In contrast, the BCoDE and WHO/FERG studies employ an incidence-based approach, capturing the current and projected future burden of infections by taking the newly diagnosed cases and the average duration until recovery or death [18, 19]. Furthermore, burden of infectious disease studies require a choice between an outcome- or pathogen-

based approach. The GBD study follows an outcome-based approach which assigns the disease burden to clinically defined categories of health conditions and provides estimates of the burden of disease of major infectious disease-related outcomes, such as diarrhoea or lower respiratory infections, for aetiologies. For instance, the GBD study includes Campylobacter spp., as aetiology for diarrhoea, limiting the associated health states to diarrhoea [13]. In contrast, the BCoDE and WHO/FERG studies follow a pathogen-based approach that aimed to capture major outcomes attributable to a specific pathogen, including sequelae [15, 18-21]. Another methodological choice relating to the YLD calculations is the set of disability weights that is applied to infectious-related health states. A disability weight reflects the relative severity of a health state with a value anchored between 0 (equivalent to full health) and 1 (equivalent to death). Several sets of disability weights are available, each reflecting different elicitation techniques [22, 23]. The GBD study applies the GBD 2013 set of disability weights [24], the BCoDE study applies the disability weights set for Europe [25], whereas the WHO/FERG studies used disability weights from the GBD 2010 and/or GBD 2013 studies [24]. Other methodological differences include different choice of life tables [17] and the use of social weighting functions, namely age-weighting (i.e. implies that value of life depends on age; a greater weight is assigned to deaths at younger ages and a lower weight to deaths at older ones) and time-discounting (i.e. implies a greater amount of DALYs when interventions apply in the present than in the future; this choice is mostly used for economic evaluations) [26]. To calculate YLL, the value of ageconditional life expectancy is required and is usually yielded from national or aspirational life tables. The GBD, BCoDE and WHO/FERG studies use aspirational life tables which are unisex, abridged and allow for internationally comparable results [13, 18, 19]. Social value choices were not applied in BCoDE and WHO/ FERG estimations, and from 2010 onwards, these have been dropped in GBD study estimates.

Parallel to these multi-country studies, many independent burden of infectious disease studies (i.e. studies for which researchers performed own YLL, YLD and/or DALY calculations using primary epidemiological input sources) have been conducted across Europe over the years. These studies have varied in terms of scope and methodologies applied. Previous systematic reviews of burden of disease studies, focused on non-communicable diseases and injuries, have revealed considerable variations in methodological approaches used in independent disease burden studies [27–31]. Insight into these variations in methods is important since it affects the calculation, interpretation and comparability. Furthermore, an overview of methodological approaches of independent burden of infectious disease studies is currently lacking.

This systematic literature review aimed to provide an overview of the characteristics and methodologies that have been used in independent burden of infectious disease studies applying the DALY concept within EU/EEA/EFTA countries and the United Kingdom in order to identify methodological differences and provide future recommendations for conducting burden of infectious disease studies. The following key questions were addressed:

- In which countries have independent burden of infectious disease studies been performed?
- For which infectious diseases have independent burden of infectious disease studies been performed?
- Which methodological approaches have been used to assess mortality and morbidity in these independent studies?

Methods

This review was part of a series of systematic literature reviews undertaken by the European Burden of Disease Network [32]. The burden-eu network aims to address challenges in disease burden estimates by identifying and comparing methods used in, and approaches towards, existing burden of disease studies. This review adheres to the Preferred Reporting Items for Systematic Reviews and Meta-analyses (PRISMA) Statement [33]. A protocol was registered on PROSPERO under ID CRD42020177477.

Data sources and search strategy

With the assistance of a specialist librarian from the Erasmus MC, we searched for burden of disease studies using five electronic bibliographic databases, platforms and search engines in week 22, 2022. We also performed a manual search for grey literature via public health websites from all the EU/EEA/EFTA countries to retrieve governmental documents. To foster comprehensiveness in grey literature searches, we asked the burden-eu members to provide eligible grey literature from their countries. We also searched for grey literature via other websites which are included in the Supplementary Material. Finally, we checked the reference lists of eligible systematic reviews identified in the above searches. Details of the search strategy and list of the targeted EU/EEA/EFTA countries and the United Kingdom and public health websites can be found in the Supplementary Material.

Inclusion and exclusion criteria

We restricted our analysis to studies assessing the burden due to infectious diseases in terms of YLL, YLD and/or DALY, utilizing their own national or sub-national data based on primary data input sources. We included multi-national studies, as long as they fulfilled the criteria above. Since the DALY concept was introduced in the 'World Development Report 1993: Investing in Health' [34], we considered only disease burden studies published after January 1990. We considered studies in which the infection was defined as an illness due to a pathogen arising through transmission from an infected individual (i.e. human-human transmission), an infected animal (i.e. direct animal contact) or from other pathways (i.e. food, travel, etc.) [35].

We excluded studies that performed secondary or systematic analyses based on the GBD estimates. We also excluded studies that did not assess the direct or indirect impact of infectious diseases or studies using health metrics other than YLL, YLD and/or DALY. For instance, we excluded studies that assessed potential years of life lost, and the probability of dying between an exact age-range as obtained from life tables. Moreover, we excluded studies that quantified disease burden attributable to risk factor exposure (e.g. outdoor air pollution, indoor smoke from solid fuel use, second-hand smoke, etc.). We also excluded letters to editor, editorials, correspondence or comments, as they lacked sufficient detail on characteristics and methodologies.

Data screening and extraction

Two researchers (PC and VG) listed all the records obtained from the grey literature searches, reference checks and the burden-eu members, on an Excel spreadsheet. PC manually imported all these records to the EndNote X9 library provided by the Erasmus MC. After removing duplicates, PC and VG independently reviewed the resulting article titles (step 1) and abstracts (step 2) against the inclusion and exclusion criteria mentioned above. After this exclusion, PC and VG subsequently identified and screened potentially relevant burden of infectious disease studies upon full-text (step 3). When the two researchers disagreed on whether to include or exclude an article, they discussed their doubts with JH and LSJ.

Two researchers (PC and LSJ) critically appraised burden of infectious disease studies written in English using an adapted data extraction form developed for an earlier systematic review [24]. For studies written in languages that could not be read by any of the reviewers, PC organised online meetings with native speakers to perform the data extraction. We extracted information relating to the following items: study characteristics (i.e. author, title, aim, year of publication, infectious disease category studied, reference country/region included) as well as methodological approaches used to calculate YLL (i.e. choice of life table) and/or YLD (i.e. incidence- vs. prevalence-based approach and pathogenvs. outcome-based approach, disability weights and social weighting functions). Definitions of the extracted items can be found in the Supplementary Material, PC and LSI compared, assessed and discussed the final version of the completed data extraction form. Discussions with JH resolved any possible doubts.

Synthesis of findings

We classified studies according to their study characteristics (e.g. year of publication, geographical coverage and infectious disease covered). Studies performed within a single-country of the EU/ EEA/EFTA are referred to as 'single-country', whereas those that covered more than one country are referred to as 'multi-country'. Studies estimating the burden of, for example, food-borne pathogens (e.g. Salmonella spp. and/or shiga-toxin producing Escherichia coli O157) were classified in the 'food- and water-borne diseases' group. Studies estimating the burden of multiple infectious diseases (e.g. hepatitis C, psittacosis), where none was preventable by a vaccine, were classified in the 'other' group. Further details about the data synthesis can be found in the Supplementary Material. We adopted the same approach for a total of eight infectious-specific groups, namely 'COVID-19', 'food- and water-borne diseases', 'healthcare-associated infections', 'respiratory infections', 'sexually transmitted infections', 'vaccine-preventable diseases', 'zoonotic diseases' and 'other'. Definitions of these categories can also be found in the Supplementary Material.

Results

Literature search

We identified 3376 records through database, grey literature and citation searching. After removing duplicates (n = 323), we screened titles and abstracts from 3053 records. We assessed 459 full-text articles for eligibility having excluded 354 studies because they did not meet the inclusion criteria: 319 were excluded because other data input sources than those we specified were used; 28 were excluded because they reported results from the same study; and seven because other health metrics than YLL, YLD and/or DALY were used to express the burden of disease. Finally, we extracted information from 105 burden of infectious disease studies (Fig. 1).

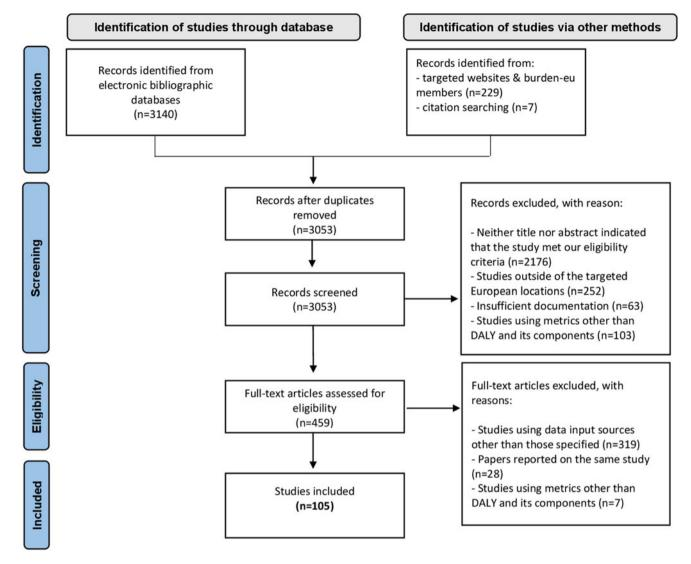


Fig. 1. Flowchart of the literature search and study selection.

Study characteristics

Of the 105 burden of infectious disease studies included for review, 22 and 83 were performed at a multi- and single-country level, respectively (Fig. 2).

The number of single-country studies increased by 300% in the overall study period, from four (the Netherlands, Spain) in 2000-2004 to 16 (Belgium, Denmark, Germany, Ireland, Italy, Malta, the Netherlands, Scotland) in 2020-2022 (Fig. 2). Over the 2000-2022 period, the largest number of studies was in the Netherlands (n=46), with food- and water-borne diseases being the most studied (n=15). Two EU/EEA/EFTA countries (Malta, Ireland) published their first independent infectious-specific calculations in the 2020-2022 period; these studies estimated the burden of COVID-19. The category of infectious disease that was studied also varied by country. Some countries (Belgium, Denmark, Italy, the Netherlands, Slovenia, Switzerland) estimated the burden of zoonotic diseases, whereas three countries (Germany, Italy, Switzerland) estimated the burden of healthcare-associated infections at a single-country level (Fig. 2).

The highest number of multi-country studies (n = 11) was seen in the 2015–2019 period; seven out of these 11 studies estimated

the burden of food- and water-borne diseases. During the 2020–2022 period, the number of multi-country studies (n = 6) that estimated the burden of COVID-19 was slightly lower compared to those performed at a single-country level (n = 8).

Methodological approaches for estimating YLL

Choice of life table

In total, 102 out of the 105 included studies estimated YLL. More than half of these studies (63%) used aspirational life tables (i.e. GBD or WHO) to estimate YLL, whereas 33% used national or regional life tables. Four studies did not report the life table that was used to estimate YLL (Fig. 3a).

Methodological approaches for estimating YLD

Incidence- vs. prevalence-based approach

In total, 95 out of the 105 included studies estimated YLD. Ninety-two studies (97%) estimated YLD based on the incidence approach (Fig. 3b). A large proportion of these incidence-based studies estimated YLD for food- and water-borne diseases

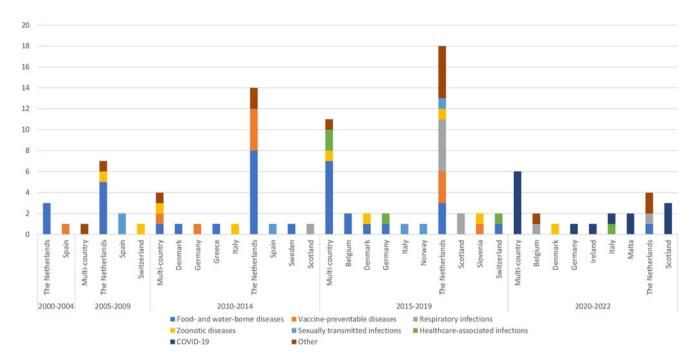


Fig. 2. Number of single-country and multi-country independent burden of infectious disease studies per year of publication, geographic coverage and infectious cause category studied.

(39%) (Supplementary Material). Three studies estimated YLD using the prevalence-based approach (Fig. 3b). These studies assessed the burden of sexually transmitted infections, namely hepatitis B and/or hepatitis C viruses (n = 2) and HIV/AIDS (n = 1) (Supplementary Material).

Pathogen- vs. outcome-based approach

Among the studies that performed incidence-based YLD calculations, the vast majority (97%) applied a pathogen-based approach, while two out of these studies did not report the approach used (Supplementary Material and Fig. 3c). All studies that performed prevalence-based YLD calculations applied an outcome-based approach (3%) (Fig. 3c).

Choice of disability weights

Most studies (48%) used the GBD disability weights. Also, 26% of the included studies used the European set of disability weights as recommended and applied by the BCoDE study; these studies were published after 2015 (Supplementary Material). Some studies used other disability weight sets such as the Dutch disability weights (20%), or a combination of existing disability weight sets (3%). The percentage of studies that applied Dutch disability weights decreased after the elicitation of the European disability weights in 2015, from 18% in the 2000–2014 period to 4% in the 2015–2022 period (Supplementary Material). Three studies (3%) did not report the disability weights that were used (Fig. 3d).

Social weighting functions: use of age-weighting and time-discounting

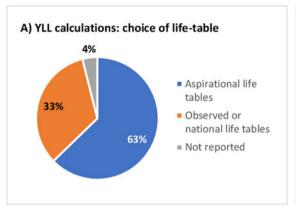
Most of the identified studies (77%) did not apply age-weighting or time-discounting in their DALY estimations, while 17% applied age-weighting or time-discounting. Among studies that did, 10 (56%) performed scenario analyses by changing the rates of time-discounting, either by setting it to 0% (i.e. no time discounting), to 1.5% or to 3%. Most of these studies (n=7)

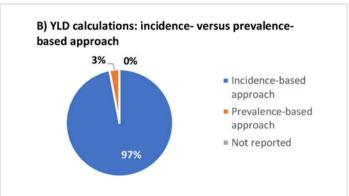
were conducted in the Netherlands and were in line with the Dutch guidelines for health economic evaluations [30, 31]. Five studies used both age-weighting and time-discounting; out of these studies, four were published before 2011 and one in 2021 (Supplementary Material). Two studies applied age-weighting and no time-discounting functions, one study published in 2010 and the other in 2020 (Supplementary Material). Six studies did not report whether social weighting values had been applied in their estimations (Fig. 3e).

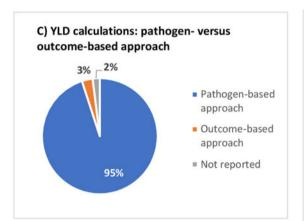
Discussion

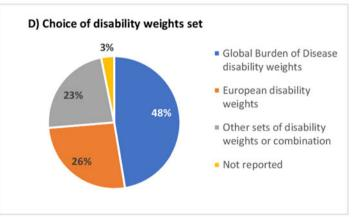
Summary of findings and interpretation of results

This systematic literature review aimed to provide insights into the characteristics and DALY-specific methodological design choices that have been made in independent burden of infectious disease studies undertaken in EU/EEA/EFTA countries and the United Kingdom. In total, 105 studies met our inclusion criteria and were included for review. We observed that 15 out of the 32 targeted countries published disease burden estimates for infectious diseases at a single-country level. Over the 2000-2022 period, most studies were conducted in the Netherlands. Dutch public health experts have estimated national and sub-national disease burden estimates for a variety of infectious diseases, thereby introducing the DALY concept as a standard metric to their epidemiological research [36]. In particular, the Center for Infectious Disease Control at the National Institute for Public Health and the Environment in the Netherlands (RIVM) has performed DALY calculations of infectious diseases on a routine basis by adjusting the parameter values for disease models in the BCoDE toolkit (i.e. a stand-alone software tool which allows estimation of DALYs for a number of infectious diseases) to better reflect the Dutch epidemiological situation [12, 37]. It should be noted that a potential limitation of using the exact same methodology to assess DALYs is that there is a risk of systematic under-









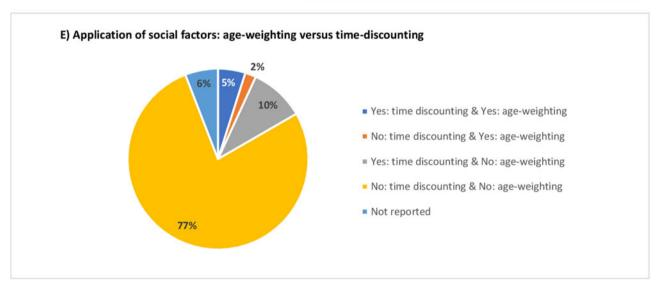


Fig. 3. Methodological approaches used to estimate YLL and YLD in independent burden of infectious disease studies, 2000–2022*. *Proportions for burden of infectious disease studies that included years of life lost calculations were reported for 102 out of 105 studies, while for those included years lived with disability were reported for 95 out of 105 studies.

estimation or over-estimation of the burden of a certain infectious disease. Each methodological choice has an impact on the resulting DALY estimation and by choosing a uniform methodology (e.g. disability weights, life expectancy) or epidemiological model (e.g. disease model, severity level distribution), these choices may not reflect the disease agent or study population, and as a result the DALY estimates will not reflect the true burden of disease.

We observed that some countries belonging to Central and Eastern Europe performed a small number of or no independent burden of infectious disease studies. This may in part reflect the limited resources for infectious disease research in many Eastern European countries. Another possible explanation may be that the quality of surveillance systems across European countries varies greatly, especially in terms of data availability, accessibility (e.g. patient characteristics, causative agent, number of cases

and their severity, etc.) and timeliness of reporting [38, 39]. This can lead to challenges with accurate and timely reporting of the frequency, incidence and/or mortality of infectious diseases, particularly if these diseases are not notifiable in the country.

During the 2020–2022 period, the number of COVID-19 disease burden studies was 1.6 times higher compared to the number of studies estimating the burden of other infectious-related diseases. This focus was due to the alarming surge in COVID-19 cases. However, the focus on COVID-19 may have led to a decrease in the number of conducted, and thus documented, disease burden studies for other infectious diseases, such as sexually transmitted infections. The low number of burden of studies estimating the burden of sexually transmitted infections may be explained by heterogeneity in the coverage, completeness and repetitiveness of such data, previously reported across national reporting systems of most of the European countries [40, 41].

Another noteworthy observation was that almost all burden of COVID-19 studies followed consensus methodologies to estimate the impact of COVID-19 in EU/EEA/EFTA countries and the United Kingdom. The harmonisation of methods is attributable to the work of the COVID-19 Task Force of the burden-eu network, which aimed to support network members to estimate COVID-19 DALYs (42). The Task Force did this by, for instance, developing an open access protocol (available at: https://www.burden-eu.net/) providing guidance for researchers planning to estimate COVID-19 DALYs, which likely facilitated the number of burden of COVID-19 disease studies undertaken across Europe [42–44]. In addition, it led to the harmonisation of design choices and align strategies that need to be made when estimating the burden of COVID-19. Such practical and educational tools are crucial for burden of disease research, because they considerably enhance the comparability of disease burden estimates. Briefly, all burden of COVID-19 disease studies estimated YLDs based on the incidence- and pathogen-based approach, using health states descriptions and disability weights from the GBD and/or European disability weights measurement studies, and YLLs based on aspirational life table standards. None of these studies applied age-weighting and time-discounting to estimate the impact of COVID-19 [42]. Such consistencies in design choices produce comparable disease burden estimates and, in turn, allow for a quantification of the incurred disease burden, despite the preventative public health measures that were in place, adherence to these measures and available treatments. We therefore recommend the further development and use of protocols for performing burden of disease studies beyond COVID-19.

Furthermore, we observed that almost all burden of infectious disease studies estimating incidence-based YLDs have predominantly applied a pathogen-based approach and used aspirational life tables. With the incidence- and pathogen-based approach, the incidence of infectious diseases from a specific pathogen in a certain year is linked to all related potential health outcomes via a disease progression model (i.e. a schematic qualitative overview of the progression of an infection and its conditional frequency of occurrence in time). This allows for the estimation of the burden of those diseases considering the impact of different possible health outcomes, from acute and short-duration to longterm and/or late-onset sequelae. Therefore, to gain insight into the number of DALYs that can be averted by preventing a certain infectious disease, the pathogen- and incidence-based approach might be preferable to the prevalence-based approach when assessing YLD for infectious diseases. Based on this, we recommend that for future burden of infectious disease calculations a

pathogen- and incidence- based approach is used. However, this may not be the preferred approach for infectious diseases that can have a duration of several years or even decades (e.g. certain sexually transmitted infections) and as such can be considered a chronic disease (e.g. hepatitis B, HIV/AIDS) [45, 46].

Linked to this choice is the use of aspirational life tables, as the pathogen- and incidence-based DALY estimates reflect current and future health loss due to a certain pathogen. However, using current (national) life tables to assess future health loss might lead to an underestimation of pathogen- and incidence-based infectious disease DALYs. Hence, aspirational life tables should be considered as the gold standard for pathogen- and incidencebased DALYs [42]. Although aspirational life tables are based on aspirational mortality risks that may differ from those currently observed in various countries, they greatly facilitate comparisons with other diseases and injuries, and between different countries and across time periods. Aspirational life tables also have important ethical advantages (on grounds of equity), as they assume the same remaining life expectancy values for both males and females [47, 48]. We therefore recommend that burden of infectious disease studies that employ the pathogen- and incidence-based approach use aspirational life tables to assess DALYs.

We observed that, over the years, social weighting values have explicitly been omitted from most burden of infectious disease studies. However, several studies from the Netherlands present both undiscounted and discounted infectious disease DALYs. The time-discounting concept discounts the years of (healthy) life that would have been lived in the future at a rate of, for example, 3%. However, larger or smaller differences might be seen with other burden of disease estimates [26, 49].

The shift from the Dutch disability weights [50] to the European disability weights [25] for infectious YLD calculations, especially in disease burden studies published after 2015, is another noteworthy finding of this review. This shift can primarily be explained by the fact that the Dutch disability weights [50] were derived in the 1990s and since then, the methods for deriving disability weights have evolved [22]. Differences in methodologies to derive disability weights have an impact on the actual value of disability weights, thereby inhibiting comparability with other burden of disease studies, as well as the validity and reproducibility of disability weights. Over the years, new sets of disability weights have been derived based on newer techniques, including the set of European disability weights [22, 25]. However, there were some variations in disability weights between and within European countries [51]. For future burden of infectious disease studies undertaken in Europe, we recommend that the European set of disability weights are used, since they are derived based on the most recent elicitation techniques and cover a wide range of infectious disease-related health states. Methodological design choices of burden of infectious disease studies are more consistent compared to those that have been used in non-communicable and injury burden of disease studies [29, 30]. An explanation for this finding may be that most of the studies that were included in our review were from the same country and mostly the same research teams. Furthermore, the BCoDE and WHO/FERG studies and their deliverables, including reports that explain the DALY methodological choices [18-20] and a calculation and reporting toolkit [12], may have facilitated harmonisation of infectious disease burden methods. The development of a guide to estimate COVID-19 DALYs was also crucial and in turn advanced harmonisation and quality of reporting of the burden of COVID-19 studies [44].

Periklis Charalampous et al.

Strengths and limitations

Although we have reviewed a variety of electronic databases, platforms and search engines; grey literature searches may have been limited. Nevertheless, independent burden of infectious disease studies in EU/EEA/EFTA countries and the United Kingdom have been identified and categorised by study characteristics resulting in an overview of DALY-specific methodological design choices that were used in burden of infectious disease studies over the period from 2000 to 2022. Moreover, in contrast to what is systematically performed in literature review, we did not perform a risk of bias assessment of the included burden of infectious disease studies, since the existing assessment tools were not suitable for evaluating the quality of burden of disease studies.

Conclusions

The number of independent burden of infectious disease studies across Europe increased over time. The most studied infectious diseases were food- and water-borne-related diseases, with the Netherlands publishing the highest number of these studies. In Eastern Europe a very low number of burden of infectious disease studies have been performed, underlining that there is a merit in improving surveillance, data collection and capacity building. Moreover, disease models should be improved for infectious diseases with higher burden, as well as those infectious disease that are less well studied. The high consistency in methodological design choices highlights the importance of burden of disease tools and guidelines. The European Burden of Disease Network aims to develop reporting guidelines for conducting burden of disease studies.

Supplementary material. The supplementary material for this article can be found at https://doi.org/10.1017/S0950268823000031.

Acknowledgements. The authors wish to thank Maarten Engel from the Erasmus MC Medical Library for developing and updating the search strategies. The authors would also like to acknowledge the networking support from COST Action CA18218 (European Burden of Disease Network; www.burden-eu.net), supported by COST (European Cooperation in Science and Technology; www.cost.eu).

Author contributions. PC, JH and SMP developed the study design; PC, VG and LSJ performed the screening and/or data extraction; PC, JH, SMP, LSJ, VG, BD, SM, GMAW, DP and JVS analysed and interpreted the data; PC and JH drafted the manuscript. All authors read, critically revised the manuscript and approved the final manuscript.

Financial support. This research received no specific grant from any funding agency in the public, commercial or not-for-profit sectors.

Consent for publication. Not applicable.

Conflict of interest. The authors declare that they have no competing interests.

Data availability statement. Not applicable.

¹Department of Public Health, Erasmus MC University Medical Center, Rotterdam, The Netherlands; ²National Food Institute, Technical University of Denmark, Lyngby, Denmark; ³Department of Public Health and Primary Care, Ghent University, Ghent, Belgium; ⁴Department of Epidemiology and Public Health, Sciensano, Brussels, Belgium; ⁵National School of Public Health, Carlos III Institute of Health, Madrid, Spain; ⁶Medicine School, University of Applied and Environmental Sciences, Bogota, Colombia; ⁷CINTESIS@RISE – Centre for

Health Technology and Services Research, Health Research Network, Faculty of Medicine of the University of Porto, Porto, Portugal; 8MEDCIDS - Department of Community Medicine, Information and Health Decision Sciences, Faculty of Medicine, University of Porto, Porto, Portugal; 9Public Health Unit, Agrupamentos de Centro de Saúde Grande Porto V - Porto Ocidental, Administração Regional de Saúde do Norte, Porto, Portugal; 10 Centre for Infectious Disease Control, National Institute for Public Health and the Environment (RIVM), Bilthoven, The Netherlands; ¹¹Department for Exposure Assessment and Environmental Health Indicators, German Environment Agency, Berlin, Germany; 12School of Health & Wellbeing, University of Glasgow, Glasgow, UK; ¹³Food and Nutrition Department, National Institute of Health Dr. Ricardo Jorge, Lisbon, Portugal; ¹⁴Department of Epidemiology and Health Monitoring, Robert Koch Institute, Berlin, Germany; ¹⁵Institute of Public Health, College of Medicine and Health Sciences, United Arab Emirates University, Al Ain, United Arab Emirates; ¹⁶Directorate of Health, Service Epidemiology and Statistics, Luxembourg, Luxembourg; ¹⁷Health Management and Economics Research Center, Health Management Research Institute, Iran University of Medical Sciences, Tehran, Iran; 18 Scientific-Pedagogical Unit of Dietetics and Nutrition, Coimbra Health School, Polytechnic Institute of Coimbra, Coimbra, Portugal; 19 Dipartimento di Politiche per la Salute, Istituto di Ricerche Farmacologiche Mario Negri IRCCS, Milan, Italy; ²⁰Cardiovascular Program ICCC, Institut d'Investigació Biomèdica Sant Pau (IIB-Sant Pau), Barcelona, Spain; ²¹Department of Public Health, Faculty of Medicine, University of Medicine, Tirana, Albania; ²²Diagnostic Laboratory, School of Veterinary Medicine, Faculty of Health Sciences, Aristotle University of Thessaloniki, Thessaloniki, Greece; ²³NOVA National School of Public Health, Public Health Research Centre, Universidade NOVA de Lisboa, Lisbon, Portugal; ²⁴Public Health Unit, Primary Health Care Cluster Baixo Mondego, Coimbra, Portugal; ²⁵Department of Medical Statistics, National Center for Disease Control and Public Health of Georgia, Georgia; ²⁶Institute for Public Health FB&H, Sarajevo, Bosnia and Herzegovina; ²⁷Neuroscience Institute, National Research Council, Padova, Italy; ²⁸Department of Anatomy, Faculty of Medicine and Surgery, University of Malta, Msida, Malta; ²⁹Department of Public Health, Ashkelon Academic College, Ashkelon, Israel; 30 Department of Health Policy and Management, School of Public Health, Faculty of Health Sciences, Ben-Gurion University of the Negev, Beer Sheva, Israel; ³¹Department of Nursing, School of Health Sciences, Cyprus University of Technology, Limassol, Cyprus; 32Public Health & Tropical Medicine, College of Public Health, Medical and Veterinary Sciences, James Cook University, Townsville, Australia; 33World Health Organization Collaborating Center for Vector-Borne and Neglected Tropical Diseases, College of Public Health, Medical and Veterinary Sciences, James Cook University, Townsville, Australia; ³⁴Australian Institute of Tropical Health and Medicine, James Cook University, Townsville, Australia; 35 Quantitative Sustainability Assessment, Department of Environmental and Resource Engineering, Technical University of Denmark, Lyngby, Denmark; ³⁶Institute of Public Health, Charité - Universitätsmedizin Berlin, Berlin, Germany; 37Department of Sociology, Universidad Pablo de Olavide, Seville, Spain; 38 Institute and Faculty of Actuaries, London, UK; ³⁹Department of Knowledge Brokers, Finnish Institute for Health and Welfare (THL), Helsinki, Finland; ⁴⁰Department of Molecular Medicine and Surgery, Karolinska Institute, Stockholm, Sweden; ⁴¹Academic Primary Health Care Centre, Stockholm, Sweden; ⁴²Research Centre for Child Psychiatry and Invest Research Flagship, University of Turku, Turku, Finland; ⁴³Department of Internal Medicine and Epidemiology, Erasmus MC University Medical Center, Rotterdam, The Netherlands; 44Department of Family Medicine, Faculty of Medicine, İzmir Democracy University, Izmir, Turkey; ⁴⁵Department of Multidisciplinary Molecular Medicine, Graduate Institute, Ondokuz Mayis University, Samsun, Turkey; ⁴⁶Department of Medical Biology, Medical Faculty, Ondokuz Mayis University, Samsun, Turkey; ⁴⁷Department of Infectious Disease Epidemiology, Robert Koch Institute, Berlin, Germany; ⁴⁸Department of Non-Communicable Diseases and Injuries, Santé Publique France, Saint-Maurice, France; ⁴⁹EBPI-UZWH Musculoskeletal Epidemiology Research Group, University of Zurich and Balgrist University Hospital, Zurich, Switzerland; ⁵⁰Epidemiology, Biostatistics and Prevention Institute (EBPI), University of Zurich, Zurich, Switzerland; 51University Spine Centre Zurich (UWZH), Balgrist University Hospital, University of Zurich, Zurich, Switzerland; 52 Environmental Sustainability and Health Institute, Technological University Dublin, Dublin, Ireland; 53Department of Health Statistics, National Institute for Health Development, Tallinn, Estonia; 54Department of Epidemiology, Faculty of

Medical Sciences, University of Kragujevac, Kragujevac, Serbia; 55 Faculty of Medicine, University of Belgrade, Belgrade, Serbia; ⁵⁶Department of General Surgery and Surgical-Medical Specialties, School of Dentistry, University of Catania, Catania, Italy; ⁵⁷Public Health & Epidemiology, School of Public Health, University College Cork, Cork, Ireland; 58 Department of Organization & Economics of Pharmacy, Faculty of Pharmacy, Medical University of Sofia, Sofia, Bulgaria; ⁵⁹Institute of Allergology, Charité – Universitätsmedizin Berlin, Freie Universität Berlin, and Humboldt-Universität zu Berlin, Berlin, Germany; ⁶⁰Fraunhofer Institute for Translational Medicine and Pharmacology ITMP, Allergology and Immunology, Berlin, Germany; ⁶¹Department of Biostatistics and Medical Informatics, Faculty of Medicine, Kirsehir Ahi Evran University, Kirsehir, Turkey; 62Laboratory of Epidemiology and Artificial Intelligence, Faculty of Public Health, University of Thessaly, Thessaly, Greece; ⁶³Health Research Institute, Al Farabi Kazakh National University, Almaty, Kazakhstan; ⁶⁴Atchabarov Scientific Research Institute of Fundamental Medicine, Asfendiyarov Kazakh National Medical University, Almaty, Kazakhstan; ⁶⁵Department of Clinical Sciences and Community Health, University of Milan, Milan, Italy; 66 Italian Network of Sentinel Physicians for the Environment (RIMSA), International Society Doctors for the Environment (ISDE), Federazione Nazione Ordine dei Medici (FNOMCeO), Arezzo, Italy; ⁶⁷Epidemiology Unit, Department of Prevention, Local Health Authority Tuscany Centre, Florence, Italy; ⁶⁸Andrija Štampar School of Public Health, School of Medicine, University of Zagreb, Zagreb, Croatia; 69Clinic of Social and Family Medicine, School of Medicine, University of Crete, Crete, Greece; 70 Department of Healthcare, Faculty of Public Health, University of Vlora, Vlora, Albania; 71Institute of Maternal, Child Health - IRCCS Burlo Garofolo, Trieste, Italy; 72Department of Biomedical and Dental Sciences and Morphofunctional Imaging, University of Messina, Messina, Italy; ⁷³Laboratory of Social Medicine, Medical School, Democritus University of Thrace, Alexandroupolis, Greece; 74Faculty of Epidemiology and Population Health, London School of Hygiene & Tropical Medicine, London, UK; 75 Department of Microbiology and Parasitology, ISTUN Institute of Tropical Health, IdiSNA (Navarra Institute for Health Research), University of Navarra, Pamplona, Spain; ⁷⁶School of Public Health, Physiotherapy and Sport Sciences, University College Dublin, Dublin, Ireland; ⁷⁷Department of Geriatric Medicine, Mercy University Hospital, Grenville Place, Cork City, Ireland; ⁷⁸Department of Gerontology and Rehabilitation, University College Cork, St Finbarr's Hospital, Douglas road, Cork City, Ireland; ⁷⁹Department of Preventive and Pediatric Dentistry, Faculty of Medicine, University of Banja Luka, Bosnia, Herzegovina; 80 Health Innovation Network, Minerva House, Montague Cl, London, UK; 81 Comprehensive Health Research Centre, NOVA Medical School, Universidade NOVA de Lisboa, Lisboa, Portugal; 82 Public Health Unit, Matosinhos Local Health Unit, Matosinhos, Portugal; ⁸³CINTESIS - Centre for Health Technology and Services Research, Faculty of Medicine of the University of Porto, Porto, Portugal; 84Department of Occupational Medicine, School of Medicine, University of Tuzla, Tuzla, Bosnia and Herzegovina; 85School of Public and Population Health, Boise State University, Boise, USA; 86 Department of Psychology and Pedagogic Science, St Mary's University, London, UK; ⁸⁷Faculty of Public Health, University of Debrecen, Debrecen, Hungary; ⁸⁸Institute of Social Medicine, Faculty of Medicine, University of Belgrade, Belgrade, Serbia; 89 Department of International Health, Care and Public Health Research Institute - CAPHRI, Faculty of Health, Medicine and Life Sciences, Maastricht University, Maastricht, The Netherlands; 90 Institute of Health and Society (IRSS), Université catholique de Louvain, Brussels, Belgium; 91 Department of Neurology, Friedrich-Alexander-Universität Erlangen-Nürnberg, Erlangen, Germany; 92Department of Respiratory Medicine, Medical School, Democritus University of Thrace, Alexandroupolis, Greece; 93 National Institute of Public Health, University of Southern Denmark, Copenhagen, Denmark; 94Faculty of Medicine, Saints Cyril and Methodius University of Skopje, Skopje, North Macedonia; 95 Department of Cardiovascular, Endocrine-Metabolic Diseases and Aging, Istituto Superiore Di Sanità, Rome, Italy; 96Department of Internal Medicine, Adnan Menderes University School of Medicine, Aydin, Turkey; 97Department of Public Health and Epidemiology, Faculty of Medicine, University of Debrecen, Debrecen, Hungary; 98 Faculty of Dentistry Pancevo, University Business Academy in Novi Sad, Pancevo, Serbia; 99 Institute of Public Health of Serbia Dr Milan Jovanović Batut, Belgrade, Serbia; 100 Department of Health Management, Suleyman Demirel University, Isparta, Turkey; ¹⁰¹Department of Translational Physiology, Infectiology and Public Health, Ghent University, Merelbeke, Belgium

References

 Lamagni T et al. (2018) Resurgence of scarlet fever in England, 2014–16: a population-based surveillance study. The Lancet Infectious Diseases 18, 180–187.

9

- Midgley SE et al. (2020) Co-circulation of multiple enterovirus D68 subclades, including a novel B3 cluster, across Europe in a season of expected low prevalence, 2019/20. Eurosurveillance 25, 1900749.
- Morens DM, Folkers GK and Fauci AS (2004) The challenge of emerging and re-emerging infectious diseases. *Nature* 430, 242–249.
- Quaglio G, Demotes-Mainard J and Loddenkemper R (2012) Emerging and re-emerging infectious diseases: a continuous challenge for Europe. The European Respiratory Journal 40, 1312–1314.
- Baker RE et al. (2022) Infectious disease in an era of global change. Nature Reviews Microbiology 20, 193–205.
- Jepsen MT et al. (2018) Incidence and seasonality of respiratory syncytial virus hospitalisations in young children in Denmark, 2010 to 2015. Eurosurveillance 23, 17-00163.
- Tichopad A et al. (2013) Clinical and economic burden of community-acquired pneumonia among adults in the Czech Republic, Hungary, Poland and Slovakia. PLoS ONE 8, e71375.
- 8. Molenberghs G et al. (2022) COVID-19 mortality, excess mortality, deaths per million and infection fatality ratio, Belgium, 9 March 2020 to 28 June 2020. Eurosurveillance 27, 2002060.
- Murray CJ (1994) Quantifying the burden of disease: the technical basis for disability-adjusted life years. Bulletin of the World Health Organization 72, 429–445.
- Murray CJ and Acharya AK (1997) Understanding DALYs (disability-adjusted life years). Journal of Health Economics 16, 703–730.
- Murray CJ, Salomon JA and Mathers C (2000) A critical examination of summary measures of population health. Bulletin of the World Health Organization 78, 981–994.
- Colzani E et al. (2017) A software tool for estimation of burden of infectious diseases in Europe using incidence-based disability adjusted life years. PLoS ONE 12, e0170662.
- 13. GBD 2019 Diseases and Injuries Collaborators (2020) Global burden of 369 diseases and injuries in 204 countries and territories, 1990–2019: a systematic analysis for the Global Burden of Disease Study 2019. *Lancet* 396, 1204–1222.
- 14. **Kuchenmüller T** *et al.* (2009) Estimating the global burden of foodborne diseases--a collaborative effort. *Eurosurveillance* 14, 19195.
- Devleesschauwer B et al. (2015) Methodological framework for World Health Organization estimates of the global burden of foodborne disease. PLoS ONE 10, e0142498.
- Kim YE et al. (2022) DALY estimation approaches: understanding and using the incidence-based approach and the prevalence-based approach. Journal of Preventive Medicine and Public Health 55, 10–18.
- von der Lippe E et al. (2020) Reflections on key methodological decisions in national burden of disease assessments. Archives of Public Health 78, 137.
- Havelaar AH et al. (2015) World Health Organization foodborne disease burden epidemiology reference group. World Health Organization global estimates and regional comparisons of the burden of foodborne disease in 2010. PLoS Medince 12, e1001923.
- Mangen MJ et al. (2013) The pathogen- and incidence-based DALY approach: an appropriate [corrected] methodology for estimating the burden of infectious diseases. PLoS ONE 8, e79740.
- 20. **Kretzschmar M et al.** (2012) New methodology for estimating the burden of infectious diseases in Europe. *PLoS Medince* **9**, e1001205.
- Cassini A et al. (2018) Impact of infectious diseases on population health using incidence-based disability-adjusted life years (DALYs): results from the Burden of Communicable Diseases in Europe study, European Union and European Economic Area countries, 2009 to 2013. Eurosurveillance 23, 17-00454.
- Charalampous P et al. (2022) A systematic literature review of disability weights measurement studies: evolution of methodological choices. Archives of Public Health 80, 91.
- Haagsma JA et al. (2014) Review of disability weight studies: comparison of methodological choices and values. Population Health Metrics 12, 20.
- Salomon JA et al. (2015) Disability weights for the Global Burden of Disease 2013 study. The Lancet Global Health 3, e712–e723.

- Haagsma JA et al. (2015) Assessing disability weights based on the responses of 30,660 people from four European countries. Population Health Metrics 13, 10.
- Devleesschauwer B et al. (2014) Calculating disability-adjusted life years to quantify burden of disease. International Journal of Public Health 59, 565–569.
- Polinder S et al. (2012) Systematic review of general burden of disease studies using disability-adjusted life years. Population Health Metrics 10, 21.
- O'Donovan MR, Gapp C and Stein C (2018) Burden of disease studies in the WHO European Region-a mapping exercise. European Journal of Public Health 28, 773–778.
- Charalampous P et al. (2022) Burden of non-communicable disease studies in Europe: a systematic review of data sources and methodological choices. European Journal of Public Health 32, 289–296.
- Charalampous P et al. (2022) Methodological considerations in injury burden of disease studies across Europe: a systematic literature review. BMC Public Health 22, 1564.
- Haagsma JA et al. (2013) Systematic review of foodborne burden of disease studies: quality assessment of data and methodology. International Journal of Food Microbiology 166, 34–47.
- 32. **Devleesschauwer B** (2020) European burden of disease network: strengthening the collaboration. *European Journal of Public Health* **30**, 2–3.
- Page MJ et al. (2021) The PRISMA 2020 statement: an updated guideline for reporting systematic reviews. BMJ 372, n71.
- World Bank (1993) World Development Report 1993: Investing in Health. New York: Oxford University Press.
- Pires SM et al. (2021) Burden of foodborne diseases: think global, act local. Current Opinion in Food Science 39, 152–159.
- Hilderink HBM et al. (2020) Dutch DALYs, current and future burden of disease in the Netherlands. Archives of Public Health 78, 85.
- van Lier A et al. (2016) Disease burden of 32 infectious diseases in the Netherlands, 2007–2011. PLoS ONE 11, e0153106.
- Desenclos JC, Bijkerk H and Huisman J (1993) Variations in national infectious diseases surveillance in Europe. Lancet 341, 1003–1006.

- Reintjes R et al. (2007) Benchmarking national surveillance systems: a new tool for the comparison of communicable disease surveillance and control in Europe. European Journal of Public Health 17, 375–80.
- European Centre for Disease Prevention and Control (2012) Sexually transmitted infections in Europe 1990–2010. Stockholm: ECDC.
- Geretti AM et al. (2022) Sexual transmission of infections across Europe: appraising the present, scoping the future. Sexually Transmitted Infections. sextrans-2022-055455.
- Pires SM et al. (2022) Burden of disease of COVID-19: strengthening the collaboration for national studies. Frontiers in Public Health 10, 907012.
- European Burden of Disease Network (2021) Burden of disease of COVID-19 protocol for country studies. Available at https://www.burden-eu.net/0.
- Wyper GMA et al. (2021) Burden of disease methods: a guide to calculate COVID-19 disability-adjusted life years. *International Journal of Public Health* 66, 619011.
- Deeks SG, Lewin SR and Havlir DV (2013) The end of AIDS: HIV infection as a chronic disease. Lancet 382, 1525–1533.
- Schweitzer A et al. (2015) Estimations of worldwide prevalence of chronic hepatitis B virus infection: a systematic review of data published between 1965 and 2013. Lancet 386, 1546–1555.
- Devleesschauwer B et al. (2020) Valuing the years of life lost due to COVID-19: the differences and pitfalls. *International Journal of Public Health* 65, 719–720.
- Wyper GMA et al. (2022) Years of life lost methods must remain fully equitable and accountable. European Journal of Epidemiology 37, 215–216.
- Egunsola O, Raubenheimer J and Buckley N (2019) Variability in the burden of disease estimates with or without age weighting and discounting: a methodological study. BMJ Open 9, e027825.
- Stouthard MEA et al. (1997) Disability Weights for Diseases in the Netherlands. Amsterdam, The Netherlands: Inst. Sociale Geneeskunde.
- Maertens de Noordhout C et al. (2018) Disability weights for infectious diseases in four European countries: comparison between countries and across respondent characteristics. European Journal of Public Health 28, 124–133.